Chapter I

Introduction


🔘 Hak Cipta milik Politeknik Negeri Jakarta **1.1 Background of study**

The food, beverage, and retail service industries play a vital role in the economy of many countries, providing employment opportunities and generating significant revenue. However, companies in these industries are also vulnerable in financial performance and potential bankruptcy due to various internal and external factors.

One of the internal factors that can significantly impact the financial performance and survival of companies in these industries is the economic condition. The overall Profitability, liquidity, and debt can make an impact on the company. Companies in these industries must navigate these economic conditions to ensure long-term financial stability and survival.

Another factor that can impact the financial performance and survival of companies in these industries is their organizational structure. The size of the organization, degree of centralization or decentralization, and hierarchy within the organization can affect the ability to respond to changes in the economic environment, adapt to consumer behavior, and innovate to remain competitive.

Therefore, this study aims to investigate the impact of financial performance on food & beverages, and retail companies. By analyzing the relationship between these variables, the study seeks to provide insights into effective strategies that companies can adopt to mitigate the risk of potential bankruptcy and ensure long-term financial stability. The findings of this study



Dilarang mengumumkan dan memperbanyak sebagian atau seluruh karya tulis ini dalam bentuk apapun tanpa izin Politeknik Negeri Jakarta b. Pengutipan tidak merugikan kepentingan yang wajar Politeknik Negeri Jakarta



Hak Cipta

- . Dilarang mengutip sebagian atau seluruh karya tulis ini tanpa mencantumkan dan menyebutkan sumber : a. Pengutipan hanya untuk kepentingan pendidikan, penelitian , penulisan karya ilmiah, penulisan laporan, penulisan kritik atau tinjauan suatu masalah.
- b. Pengutipan tidak merugikan kepentingan yang wajar Politeknik Negeri Jakarta
- Dilarang mengumumkan dan memperbanyak sebagian atau seluruh karya tulis ini dalam bentuk apapun tanpa izin Politeknik Negeri Jakarta

can also inform policies and regulations aimed at supporting companies in these industries and promoting economic growth.

financial performance can have a relationship with financial distress. Financial performance refers to the evaluation of a company's financial health and operational efficiency, usually measured through various financial indicators such as revenue growth, profitability, cash flow, and return on investment. On the other hand, financial distress occurs when a company faces significant difficulties in meeting its financial obligations or maintaining its operations due to a lack of liquidity or solvency.

A decline in financial performance can be an indicator or precursor of financial distress. For example, if a company experiences declining revenues, shrinking profit margins, increasing debt levels, or negative cash flow over an extended period, it may be a sign of financial distress.

companies with strong financial performance, such as consistent revenue growth, healthy profit margins, positive cash flow, and prudent financial management, are generally less likely to face financial distress. Strong financial performance provides a cushion against potential financial challenges, allowing companies to meet their financial obligations and invest in future growth.

1.2 Statement of The Problem

The food and beverage sector and restaurant services are important sectors for the Indonesian economy. This can be seen from the contribution of 36.40% to the GDP of the non-oil and gas processing industry in 2019. This shows how vital the role of the food and beverage industry is in the growth of the industry



Hak Cipta

🔘 Hak Cipta milik Politeknik Negeri Jakarta

Business

3.80

-2,93

Industri Pengolahan

4,65

-0,03

Administrasi

Pamarintahan

Tahun 2019 Tahun 2020

Source BPS, 2021

and the national economy. Meanwhile, in terms of employment, it shows that

the food and beverage industry is the industry that absorbs the most workers in

the manufacturing sector in 2021, where the number reaches 27% of the total

Figure 1.0 Indonesia's Economic Growth in 2019 and 2020 by Type of

5.76

-3,26

10.57

-4,10

Jasa lainnya

Konstruksi

9,42 10,58

Informasi dan

Komunikasi

4 04

Jasa Kesehatan & Pengadaan Listrik

2,34

& Gas

6.39

Tran

-15,04

Peroudangan

6,834,94

Pengadaan Air

tasi dar

6.61

Jasa Keuangan dan

Asuransi

8,69 11,60

Kegiatan Sosial

22

-1.95

Pertambangan dan

Penggalian

10.25

-5,44

EKNIK

Jasa Perusahaan

workforce in the manufacturing sector.

3,61 1,75

Pertanian

Kehutanan, dan

Perikanan

2 63

6.30

Jasa Pendidikan

4.60

-3,72

5,79

-10.22

EGER

Based on the BPS (Badan Pusat Statistik) Report (2021), shows that the

accommodation & food and drink sector experienced an economic slowdown

of -10.22%, even though this sector grew by 5.72% in the previous year. The

decline in economic growth in the food and beverage sector will affect

financial performance in that sector. Apart from that, with the long-lasting

COVID-19 pandemic and the existence of regulations from the government

regarding large-scale social restrictions in order to accelerate the handling of

community activities have decreased, especially for activities outside the home.

COVID-19 as stipulated in PP (Peraturan Pemerintah) No. 21 of 2020,

Akomodasi &

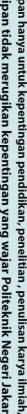
Makan Minum


Perdagangan

5,76 2.32

Real Estat

- . Dilarang mengutip sebagian atau seluruh karya tulis ini tanpa mencantumkan dan menyebutkan sumber : a. Pengutipan hanya untuk kepentingan pendidikan, penelitian , penulisan karya ilmiah, penulisan laporan, penulisan kritik atau tinjauan suatu masalah.
- b. Pengutipan tidak merugikan kepentingan yang wajar Politeknik Negeri Jakarta
- . Dilarang mengumumkan dan memperbanyak sebagian atau seluruh karya tulis ini dalam bentuk apapun tanpa izin Politeknik Negeri Jakarta







the spread of COVID-19.

on assets).

This has caused the food and beverage sector, especially the restaurant service

sector, to be significantly affected by the COVID-19 pandemic. This will

undoubtedly affect the financial performance of companies in the food and

company. This is due to restrictions on community activities outside the home,

which decreases sales. Meanwhile, other costs tend to remain the same or even

increase because companies are required to improve employee safety and

health standards during a pandemic, such as the budget for purchasing masks

and the budget for conducting rapid tests which aim to protect employees from

The first step in identifying and avoiding bankruptcy is to perform a

company's financial distress analysis, namely by conducting an analysis that

can predict the potential for bankruptcy of a company by conducting a ratio

analysis of the company's financial statements. The ratios that are generally

used in measuring a company's financial performance are rentability ratios,

used to assess a company's ability to generate profits by utilizing all of the

This study seeks to provide insights into effective strategies that

companies can adopt to ensure their financial stability and survival in the face

of economic challenges and organizational structural issues. The findings of

this study can also inform policies and regulations aimed at supporting

companies in these industries and promoting economic growth.

profitability ratios, liquidity ratios, and solvency ratios. The rentability ratio is

company's assets. The ratio commonly used in this analysis uses ROA (return

beverage sector, and if this goes on for a long time, it will bankrupt the

Hak Cipta :

- . Dilarang mengutip sebagian atau seluruh karya tulis ini tanpa mencantumkan dan menyebutkan sumber : a. Pengutipan hanya untuk kepentingan pendidikan, penelitian , penulisan karya ilmiah, penulisan laporan, penulisan kritik atau tinjauan suatu masalah.
- b. Pengutipan tidak merugikan kepentingan yang wajar Politeknik Negeri Jakarta
- . Dilarang mengumumkan dan memperbanyak sebagian atau seluruh karya tulis ini dalam bentuk apapun tanpa izin Politeknik Negeri Jakarta

1.3 Research Objectives

To examine the relationship between Investment Ratio and Financial 1.

Performance

2. To determine the relationship between Profitability Ratio and

Financial Performance

- To examine the impact of Solvency Ratio to Financial Performance 3.
- To determine the effect of Liquidity Ratio to Financial Performance 4.
- To examine the relationship between Efficiency Ratio and Financial 5.

Performance

1.4 Research Questions

What is the relationship between investment ratio and financial 1.

performance?

What is the relationship between profitability ratio and financial

performance?

What is the relationship between 3. ratio and financial vencv

performance?

What is the relationship between liquidity ratio on financial 4.


performance?

What is the relationship between Efficiency Ratio and financial 5.

performance?

1.5 Scope of Study

The scope of study will be limited to the Food Beverage and Retail Service companies listed and operating in Indonesia Stock Exchange.



Hak Cipta

- Dilarang mengutip sebagian atau seluruh karya tulis ini tanpa mencantumkan dan menyebutkan sumber : a. Pengutipan hanya untuk kepentingan pendidikan, penelitian , penulisan karya ilmiah, penulisan laporan, penulisan kritik atau tinjauan suatu masalah.
- b. Pengutipan tidak merugikan kepentingan yang wajar Politeknik Negeri Jakarta
- Dilarang mengumumkan dan memperbanyak sebagian atau seluruh karya tulis ini dalam bentuk apapun tanpa izin Politeknik Negeri Jakarta

1.6 Significance of Study

For further research, the researcher hopes that the results of this study 1. can be used as a reference material to be developed for further research in order to obtain better research results.

2. For students, researchers hope that the results of this study can be used as reference material in evaluating their knowledge and abilities in the field of finance.

For Food, Beverages, and Retail Service Company. Researchers hope 3. that the results of this study can be used as a reference to improve and prevent the bankruptcies of the companies.

1.7 Organization of Study

This thesis consists of 5 chapters with the Organization of Study as described below:

Chapter 1 Introduction

In Chapter 1 the description includes: background of the study, statement of the problem, research objective, research question, scope of study,

EKNIK

significance of study and organization of study.

Chapter 2 Literature Review

Literature review contains a description of the theory of a research result, findings, as well as materials in research activities. All of this can then be used as a theoretical basis when conducting research.



lak Cipta

- Dilarang mengutip sebagian atau seluruh karya tulis ini tanpa mencantumkan dan menyebutkan sumber : a. Pengutipan hanya untuk kepentingan pendidikan, penelitian , penulisan karya ilmiah, penulisan laporan, penulisan kritik atau tinjauan suatu masalah.
- b. Pengutipan tidak merugikan kepentingan yang wajar Politeknik Negeri Jakarta
- Dilarang mengumumkan dan memperbanyak sebagian atau seluruh karya tulis ini dalam bentuk apapun tanpa izin Politeknik Negeri Jakarta

POLITERAN

🔘 Hak Cipta milik Politeknik Negeri Jakarta

Hak Cipta :

Chapter 3 Research Methodology

In Chapter 3 the description includes: introduction, overview of research design, research design and instrument, population and study sample, collection of data, data analysis strategies.

Chapter 4 Data Analysis

In Chapter 4 the description includes: data analysis and finding that

discusses about the finding by researchers.

Chapter 5 Conclusion

In Chapter 5 the description includes: research findings, conclusion,

recommendation, limitation of study, and future research.

POLITEKNIK NEGERI JAKARTA

Dilarang mengumumkan dan memperbanyak sebagian atau seluruh karya tulis ini dalam bentuk apapun tanpa izin Politeknik Negeri Jakarta b. Pengutipan tidak merugikan kepentingan yang wajar Politeknik Negeri Jakarta Dilarang mengutip sebagian atau seluruh karya tulis ini tanpa mencantumkan dan menyebutkan sumber : a. Pengutipan hanya untuk kepentingan pendidikan, penelitian , penulisan karya ilmiah, penulisan laporan, penulisan kritik atau tinjauan suatu masalah.

Chapter V

CONCLUSIONS AND IMPLICATION


5.1 Introduction

In this final chapter, we draw together the threads of our research and present a comprehensive conclusion that addresses the key findings and their implications. The purpose of this chapter is to discuss on overview of the study, discussion of the results, contribution of the study, recommendation for future research, and conclusion.

5.2 Overview of Study

The main research objective of this study is to examine the relationship between investment ratio, profitability ratio, solvency ratio, liquidity ratio, and efficiency ratio on financial performance of food & beverages, and retail companies listed on Indonesia Stock Exchange in the financial year 2019-2020.

Also, there are five research questions in this paper, does financial performance has significant relationship on investment ratio, profitability ratio, solvency ratio, liquidity ratio and efficiency ratio. Five hypotheses in relation to the variables have developed further to data collection test of financial performance in this study.



Hak Cipta

- . Dilarang mengutip sebagian atau seluruh karya tulis ini tanpa mencantumkan dan menyebutkan sumber : a. Pengutipan hanya untuk kepentingan pendidikan, penelitian , penulisan karya ilmiah, penulisan laporan, penulisan kritik atau tinjauan suatu masalah. b. Pengutipan tidak merugikan kepentingan yang wajar Politeknik Negeri Jakarta
- Dilarang mengumumkan dan memperbanyak sebagian atau seluruh karya tulis ini dalam bentuk apapun tanpa izin Politeknik Negeri Jakarta



The data collection method was obtained from the annual reports through

Indonesia Stock Exchange website to all food & beverages, and retail

companies in Indonesia for examine the insight of the companies. Also, the

financial information from the sample size of 17 listed food & beverages, and

retail companies in Indonesia in the financial year of 2019-2020 were collected

As a result, the data analysis from the chapter four findings and figured out

that all the hypothesis were acceptable in regression test in terms of financial

relationship between investment ratio and financial performance, profitability

ratio and financial performance, solvency ratio and financial performance,

liquidity ratio and financial performance, and efficiency ratio and financial

POLITEKNIK

NEGERI JAKARTA

performance. Therefore, there is a significant of positive and negative

data collected was analyzed using the SPSS program. The corporate and

completely for the research study.

performance.

Hak Cipta :

Dilarang mengutip sebagian atau seluruh karya tulis ini tanpa mencantumkan dan menyebutkan sumber : a. Pengutipan hanya untuk kepentingan pendidikan, penelitian , penulisan karya ilmiah, penulisan laporan, penulisan kritik atau tinjauan suatu masalah.

b. Pengutipan tidak merugikan kepentingan yang wajar Politeknik Negeri Jakarta

Dilarang mengumumkan dan memperbanyak sebagian atau seluruh karya tulis ini dalam bentuk apapun anpa izin Politeknik Negeri Jakarta

Table 5.1

Results of Findings

Hypotheses	Accepted	Rejected
H ₁ : Investment ratio has an effect on	\checkmark	
financial performance		
H ₂ : Profitability ratio has an effect on	\checkmark	
financial performance	N	
H ₃ : Solvency ratio has an effect on financial performance		
H ₄ : Liquidity ratio has an effect on financial performance	~	
H ₅ : Efficiency ratio has an effect on financial performance		
5.3 Discussion of Result 5.3 L Hursthavis 1		
5.3.1 Hypothesis 1 The first research question is "What is the research question q	ТЛ	een investment
ratio and financial performance?". Hypothesis 1 research question to examine the relationship be		
financial performance of public listed food & be	everages, and retain	ail companies
listed in Indonesia Stock Exchange. After the an	alysis, the resear	ch shows that

investment ratio has a significant relationship on financial relationship.

The result is accordance to study conducted by Nugroho and Utama (2018) stated that the investment ratio, measured by capital expenditure to total assets

C Hak Cipta milik Politeknik Negeri Jakarta

Hak Cipta :

- l. Dilarang mengutip sebagian atau seluruh karya tulis ini tanpa mencantumkan dan menyebutkan sumber : a. Pengutipan hanya untuk kepentingan pendidikan, penelitian , penulisan karya ilmiah, penulisan laporan, penulisan kritik atau tinjauan suatu masalah.
- b. Pengutipan tidak merugikan kepentingan yang wajar Politeknik Negeri Jakarta
- 2. Dilarang mengumumkan dan memperbanyak sebagian atau seluruh karya tulis ini dalam bentuk apapun tanpa izin Politeknik Negeri Jakarta



construction sector.

performance.

5.3.3 Hypothesis 3

financial performance.

5.3.2 Hypothesis 2

relationship on financial performance.

ratio, had a significant positive impact on financial performance, particularly in

terms of profitability and efficiency measures. The study highlighted the role of

investment decisions in driving financial performance in the Indonesian

The second research question is "What is the relationship between

Profitability ratio and financial performance?". Hypothesis 2, H₂ developed

based on this research question to examine the relationship between

profitability ratio and financial performance. Hence, H₂ has a significant

relationship between profitability ratios and financial performance. The

research found a significant positive relationship between profitability ratios,

The third research question is "what is the relationship between solvency

ratio and financial ratio?". Hypothesis 3, H₃ developed based on this research

question to examine the relationship between solvency ratio and financial

performance. Through the data analysis, H₃ has a significant relationship on

The result is accordance with a study by Sugiyanto and Sulistiowati (2019)

examined the impact of solvency ratios on the financial. The research found a

such as return on assets (ROA) and return on equity (ROE), and financial

This result is similar to Gunawan and Sari (2017) conducted a study on the

Hak Cipta

- Dilarang mengutip sebagian atau seluruh karya tulis ini tanpa mencantumkan dan menyebutkan sumber : a. Pengutipan hanya untuk kepentingan pendidikan, penelitian , penulisan karya ilmiah, penulisan laporan, penulisan kritik atau tinjauan suatu masalah.
- b. Pengutipan tidak merugikan kepentingan yang wajar Politeknik Negeri Jakarta
- Dilarang mengumumkan dan memperbanyak sebagian atau seluruh karya tulis ini dalam bentuk apapun tanpa izin Politeknik Negeri Jakarta



Hak Cipta :

significant positive relationship between solvency ratios, such as debt-to-equity

The fourth research question is "what is the relationship between liquidity

The result is accordance with a study by Mustikarini and Yulistiani (2018)

ratio and financial ratio?" Hypothesis 4, H₄ developed based on this research

question to examine the relationship between liquidity ratio and financial

performance. Through the data analysis, H₄ has a relationship on financial

examined the impact of liquidity ratios on the financial performance. The

research found a significant positive relationship between liquidity ratios, such

as the current ratio and the quick ratio, and financial performance indicators.

The fourth research question is "what is the relationship between

research question to examine the relationship between efficiency ratio and

financial performance. Through the data analysis, H₅ has a relationship on

The result is accordance with a study by Fitriani and Suharjito (2019), the

researchers examined the relationship between efficiency ratios and financial

efficiency ratios, such as the asset turnover ratio and the inventory turnover

performance. The findings revealed a significant relationship between

ratio, and financial performance indicators.

efficiency ratio and financial ratio?" Hypothesis 5, H₅ developed based on this

ratio (DER) and financial performance indicators.

5.3.4 Hypothesis 4

performance.

5.3.5 Hypothesis 5

financial performance.

- . Dilarang mengutip sebagian atau seluruh karya tulis ini tanpa mencantumkan dan menyebutkan sumber : a. Pengutipan hanya untuk kepentingan pendidikan, penelitian , penulisan karya ilmiah, penulisan laporan, penulisan kritik atau tinjauan suatu masalah.
- b. Pengutipan tidak merugikan kepentingan yang wajar Politeknik Negeri Jakarta
- Dilarang mengumumkan dan memperbanyak sebagian atau seluruh karya tulis ini dalam bentuk apapun tanpa izin Politeknik Negeri Jakarta

5.4 Contribution of The Study

🔘 Hak Cipta milik Politeknik Negeri Jakarta

Hak Cipta :

. Dilarang mengutip sebagian atau seluruh karya tulis ini tanpa mencantumkan dan menyebutkan sumber : a. Pengutipan hanya untuk kepentingan pendidikan, penelitian , penulisan karya ilmiah, penulisan laporan, penulisan kritik atau tinjauan suatu masalah.

. Dilarang mengumumkan dan memperbanyak sebagian atau seluruh karya tulis ini dalam bentuk apapun tanpa izin Politeknik Negeri Jakarta

b. Pengutipan tidak merugikan kepentingan yang wajar Politeknik Negeri Jakarta

5.4.1 Body of Knowledge

Many studies on financial performance have been created by various academic researchers. The financial performance of a corporation can be impacted by several things. Prior research has concentrated on using balance sheets and profit and loss statements as the only types of financial reports. However, the ratio utilized to determine the independent variables in this study also used cash flow statements. In order to assess whether a firm is in financial difficulty or not, this study paper takes into account the significance of cash in the cash flow statement, including operating cash, funding cash, and investment cash. This allows for a more accurate description of a company's financial status and liquidity. At the same time, this study allows future researchers who will have relevant research subjects to use as a literature review and reference.

5.4.2 Theory POLITEKNIK

The signaling theory in economics and finance was initially proposed by Michael Spence in his seminal work titled "Job Market Signaling" published in 1973. Signaling theory is a concept in economics and finance that explores how individuals and organizations use certain actions or signals to convey information to others. It is based on the idea that in situations of asymmetric information, where one party has more information than the other, individuals or organizations may take specific actions or signals to mitigate the adverse effects of information asymmetry.

Signalling theory is the belief that information on a company's financial health is not available to all parties in a market at the same time. Based on the



Hak Cipta :

🔘 Hak Cipta milik Politeknik Negeri Jakarta

signal theory, there is a positive response if the financial performance

of both investors and creditors.

5.4.3 Practical

displayed in the financial statements shows good results. Likewise, companies

that are predicted not to experience bankruptcy will certainly increase the trust

Financial performance really gives a consideration overall for a stability of

a company's health and growth potential. This research will benefit to society

and to investors and the company itself. For the investors, they can gain sight

management, this research can improve their performance and develop their

financial performance can have a relationship with financial distress.

Financial performance refers to the evaluation of a company's financial health

investment. On the other hand, financial distress occurs when a company faces

A decline in financial performance can be an indicator or precursor of

financial distress. For example, if a company experiences declining revenues,

shrinking profit margins, increasing debt levels, or negative cash flow over an

significant difficulties in meeting its financial obligations or maintaining its

operations due to a lack of liquidity or solvency.

extended period, it may be a sign of financial distress.

into the company's financial condition for investing. For the company

performance so that they can avoid difficult situations and bankruptcy.

and operational efficiency, usually measured through various financial

indicators such as revenue growth, profitability, cash flow, and return on

- . Dilarang mengutip sebagian atau seluruh karya tulis ini tanpa mencantumkan dan menyebutkan sumber : a. Pengutipan hanya untuk kepentingan pendidikan, penelitian , penulisan karya ilmiah, penulisan laporan, penulisan kritik atau tinjauan suatu masalah.
- b. Pengutipan tidak merugikan kepentingan yang wajar Politeknik Negeri Jakarta
- . Dilarang mengumumkan dan memperbanyak sebagian atau seluruh karya tulis ini dalam bentuk apapun tanpa izin Politeknik Negeri Jakarta

Hak Cipta :

Dilarang mengutip sebagian atau seluruh karya tulis ini tanpa mencantumkan dan menyebutkan sumber :

a. Pengutipan hanya untuk kepentingan pendidikan, penelitian, penulisan karya ilmiah, penulisan laporan, penulisan kritik atau tinjauan suatu masalah.

b. Pengutipan tidak merugikan kepentingan yang wajar Politeknik Negeri Jakarta

. Dilarang mengumumkan dan memperbanyak sebagian atau seluruh karya tulis ini dalam bentuk apapun tanpa izin Politeknik Negeri Jakarta

companies with strong financial performance, such as consistent revenue growth, healthy profit margins, positive cash flow, and prudent financial management, are generally less likely to face financial distress. Strong financial performance provides a cushion against potential financial challenges, allowing companies to meet their financial obligations and invest in future growth.

5.5 Recommendation for future research

After reviewing the data analysis and discussion, there are several limitations in this research because the research is not able to cover more aspects of the topic. This research project examines five (5) independent variables such as investment ratio, profitability ratio, solvency ratio, liquidity ratio, and efficiency ratio. The ratio calculation can be added more for each variable. Mainly each variable in this research only use one ratio calculation such as ROE, ROA, Debt-to-equity ratio, current ratio, and asset turnover ratio.

In using bankruptcy prediction methods, only one method is used, namely the Taffler score. For future research can use more methods such as Zmijewski, Grover, Altman Z Score, and others

In this study, the years studied were only 2019 and 2020, namely the period before and during the pandemic because the limitation of the data information. Further research is expected to increase the research period after a pandemic occurs if the COVID-19 pandemic is declared over in the future.



5.6 Conclusion

subject.

financial health.

Indonesia Stock Exchange.

Hak Cipta :

Furthermore, there will be suggestion for increasing the sample and

research population. In this study, only used 17 sample of food & beverages,

The general objective of this study is to examine the impact of investment

ratio, profitability ratio, solvency ratio, liquidity ratio, and efficiency ratio on

Some of determinants are shown significant in interpreting the financial

performance. As a result, some of the variables has no correlation indicating

and retail companies listed on Indonesia stock Exchange in financial year

some of variables are no related to financial performance on food & beverages,

2019-2020. Other factors associated to financial distress should be investigated

further to achieve more accurate and better output for future research in the

while financial performance is not the sole determinant of financial

distress, it can serve as an important indicator or warning sign of potential

financial difficulties. Monitoring financial performance metrics and conducting

thorough financial analysis can help identify early signs of financial distress

and inform proactive measures to mitigate risks and improve the company's

financial performance of food & beverage, and retail companies listed in

and retail companies listed on the Indonesia Stock Exchange.

- . Dilarang mengutip sebagian atau seluruh karya tulis ini tanpa mencantumkan dan menyebutkan sumber : a. Pengutipan hanya untuk kepentingan pendidikan, penelitian , penulisan karya ilmiah, penulisan laporan, penulisan kritik atau tinjauan suatu masalah.
- b. Pengutipan tidak merugikan kepentingan yang wajar Politeknik Negeri Jakarta
- . Dilarang mengumumkan dan memperbanyak sebagian atau seluruh karya tulis ini dalam bentuk apapun tanpa izin Politeknik Negeri Jakarta



Hak Cipta :

Last but not least, it is advised that future research should modify various

factors, sample populations, and industries on the Indonesia Stock Exchange,

as well as look into other indicators and improve research methods. This

This will help academics develop their research framework with a better

a resolution to the problem.

research is limited to financial factors rather than non-financial factors. So,

future research can add non-financial factors to increase accuracy in research.

understanding of the topic in the future as well as professionals in the area find

POLITEKNIK NEGERI JAKARTA

. Dilarang mengutip sebagian atau seluruh karya tulis ini tanpa mencantumkan dan menyebutkan sumber :

- a. Pengutipan hanya untuk kepentingan pendidikan, penelitian , penulisan karya ilmiah, penulisan laporan, penulisan kritik atau tinjauan suatu masalah.
- b. Pengutipan tidak merugikan kepentingan yang wajar Politeknik Negeri Jakarta
- Dilarang mengumumkan dan memperbanyak sebagian atau seluruh karya tulis ini dalam bentuk apapun

tanpa izin Politeknik Negeri Jakarta